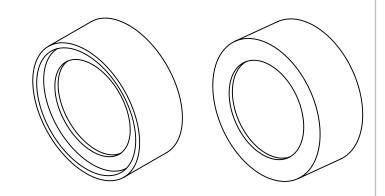
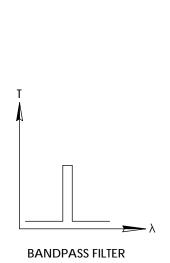
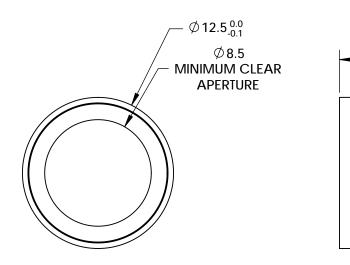
## FOR INFORMATION ONLY: DO NOT MANUFACTURE PARTS TO THIS DRAWING







SPECIFICATIONS SUBJECT TO CHANGE WITHOUT NOTICE
DIMENSIONS ARE FOR REFERENCE ONLY

REV. 001	VALUE
CENTER WAVELENGTH (CWL)	515 ± 2nm
FULL WIDTH HALF MAX (FWHM)	10 ± 2nm
MINIMUM TRANSMISSION	≥85 %
BLOCKING	200 - 1200nm
SURFACE QUALITY	80-50
CONSTRUCTION	MOUNTED IN BLACK ANODIZED ALUMINUM RING
COATING TYPE	HARD COATED
DURABILITY	MIL-C-48497A, SECT. 3.4.1
ENVIRONMENTAL	MIL-STD-801F, SECT. 507.4

				Edmund Optics®	
THIRD ANGLE PROJECTION		TITLE	OD4, Ø12.5mm, 515nm x 10nm, HC, BP	FILTER	
	ALL DIMS IN	mm	DWG NO	65092	SHEET 1 OF 1

 $+5.00_{\pm0.10}$