NOTES:

- 1. SUBSTRATE: UV FUSED SILICA
- 2. SURFACE S2 TO BE PARALLEL WITH SURFACE S1 TO WITHIN 5 arcsec
- 3. COATING (APPLY ACROSS COATING APERTURE)

\$1: HARD DIELECTRIC \$PUTTERED

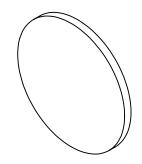
T(avg): >91% FROM 333 - 1600nm @ 0° AOI
T(avg): ≤0.01% FROM 200 - 315nm @ 0° AOI
T(abs): =50% FOR 325±3.25nm @ 0° AOI

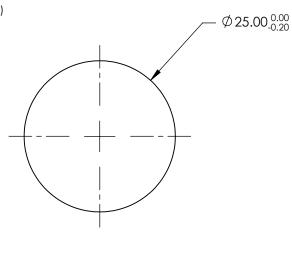
S2:SINGLE LAYER MgF2

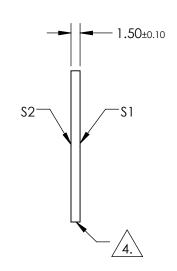
4. FINE GRIND SURFACE

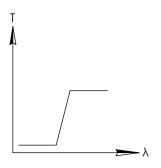
- 5. POWER, IRREGULARITY, AND SURFACE QUALITY SPECIFICATIONS APPLY ACROSS CLEAR APERTURE
- 6. TRANSMITTED WAVEFRONT DISTORTION, RMS: ≤λ/4 @ 633nm (prior to coating)
- 7. ROHS COMPLIANT











LONGPASS FILTER

	\$1	\$2
SHAPE	PLANO	PLANO
SURFACE QUALITY	60-40	60-40
CLEAR APERTURE	>80%	>80%
BEVEL	PROTECTIVE AS NEEDED	PROTECTIVE AS NEEDED

SPECIFICATIONS SUBJECT TO CHANGE WITHOUT NOTICE DIMENSIONS ARE FOR REFERENCE ONLY

Pan® Edmund Optics®

THIRD ANGLE TITLE		TITLE	Ø25mm, 325nm, HIGH PERFORMANCE LONGPASS FILTER	
ALL DIMS IN	mm	DWG NO	34296 SHEET 1 OF 1	