
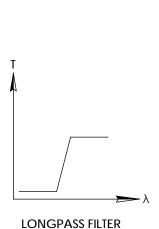
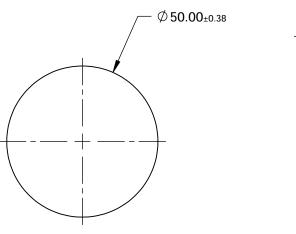

## FOR INFORMATION ONLY: DO NOT MANUFACTURE PARTS TO THIS DRAWING









SPECIFICATIONS SUBJECT TO CHANGE WITHOUT NOTICE
DIMENSIONS ARE FOR REFERENCE ONLY

REV. A	VALUE
SHAPE	PLANO
SPECTRAL TRANSMITTANCE t <sub>ip</sub> (%)	94
PASSBAND LIMIT 1 λ <sub>p1</sub> (nm)	800
CUT-OFF POSITION $\lambda_{c}$ (nm)	760±9
STOPBAND LIMIT $\lambda_s$ (nm)	700
WAVELENGTH	IR
BEVEL	PROTECTIVE AS NEEDED

				<b>I</b>	
THIRD ANGLE PROJECTION		TITLE	Ø50mm, HOYA IR-76 LONGPASS FILT	ER	
ALL DIMS IN	mm	DWG NO	66103	SHEET 1 OF 1	