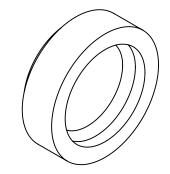
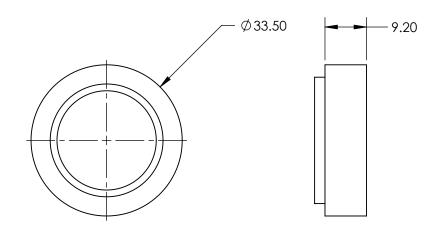
## NOTES:

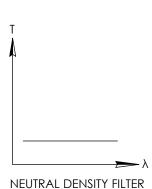
- SUBSTRATE
- 2. SURFACE S2 TO BE PARALLEL WITH SURFACE S1 TO WITHIN 5 arcsec
- FOR INFORMATION ONLY: PARTS TO THIS DRAWING



- 4. POWER, IRREGULARITY, AND SURFACE QUALITY SPECIFICATIONS APPLY ACROSS CLEAR APERTURE
- 5. ROHS COMPLIANT







SPECIFICATIONS SUBJECT TO CHANGE WITHOUT NOTICE DIMENSIONS ARE FOR REFERENCE ONLY

	\$1	S2
SHAPE	PLANO	PLANO
CLEAR APERTURE	22	22
COATING APERTURE	NON-REFLECTIVE ND	NON-REFLECTIVE ND
BEVEL	PROTECTIVE AS NEEDED	PROTECTIVE AS NEEDED
•	•	•

			Edmund Optics		
THIRD ANGLE PROJECTION	$\phi \lhd$	TITLE	M30.5 x 0.5, OD 0.3, 700 - 1200nm NON- REFLECTIVE ND FILTER		
ALL DIMS IN	mm	DWG NO	66739	SHEET	

M30.5 x 0.5, OD 0.3, 700 - 1200nm NON-
REFLECTIVE ND FILTER

SHEET 66739 1 OF 1