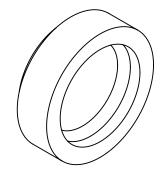
## NOTES:

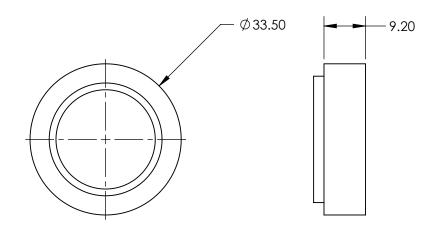
- SUBSTRATE
- 2. SURFACE S2 TO BE PARALLEL WITH SURFACE S1 TO WITHIN 5 arcsec

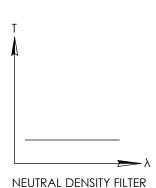
FOR INFORMATION ONLY:
DO NOT MANUFACTURE
PARTS TO THIS DRAWING



- 4. POWER, IRREGULARITY, AND SURFACE QUALITY SPECIFICATIONS APPLY ACROSS CLEAR APERTURE
- 5. ROHS COMPLIANT







SPECIFICATIONS SUBJECT TO CHANGE WITHOUT NOTICE DIMENSIONS ARE FOR REFERENCE ONLY

		\$1	\$2	
	SHAPE	PLANO	PLANO	
	CLEAR APERTURE	22	22	
	COATING APERTURE	NON-REFLECTIVE ND	NON-REFLECTIVE ND	
	BEVEL	PROTECTIVE AS NEEDED	PROTECTIVE AS NEEDED	

		j
THIRD ANGLE PROJECTION	$\phi \Leftrightarrow$	TITLE
ALL DIMS IN	mm	DWG NO

<b>e</b>	<b>Edmund Optic</b>	S®	
TITLE	M30.5 x 0.5, OD 1.3, 700 - 1200nm NON- REFLECTIVE ND FILTER		
DWG NO	//744	SHEET	

1 OF 1

66744