NOTES:

- SUBSTRATE
- 2. SURFACE S2 TO BE PARALLEL WITH SURFACE S1 TO WITHIN 5 arcsec

3. COATING (APPLY ACROSS COATING APERTURE)

ENVIRONMENTAL DURABILITY:

PHYSICAL DURABILITY:

PERFORMANCE SPECIFICATIONS:

T(avg): >85% FROM 1240 - 1600nm FOR RANDOM POLARIZATION @ 45° AOI T(abs): >80% FROM 1240 - 1600nm FOR ALL POLARIZATIONS @ 45° AOI R(avg): >97% FROM 920 - 1160nm FOR RANDOM POLARIZATION @ 45° AOI R(abs): >95% FROM 920 - 1160nm FOR ALL POLARIZATIONS @ 45° AOI

T(abs): = 50% 1200nm @ 45° AOI

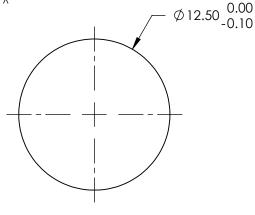
\$1: HARD COATED \$2: SINGLE LAYER MgF2

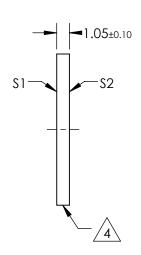
4. FINE GRIND SURFACE

POWER, IRREGULARITY, AND SURFACE QUALITY SPECIFICATIONS APPLY ACROSS CLEAR APERTURE

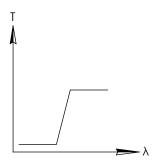
6. TRANSMITTED WAVEFRONT DISTORTION RMS@ 632.8nm ≤ ¼ λ

7. ROHS COMPLIANT





PARTS TO THIS DRAWING



LONGPASS FILTER

	\$1	\$2		
SHAPE	PLANO	PLANO		
SURFACE QUALITY	60-40	60-40		
CLEAR APERTURE	Ø11.00	Ø11.00		
COATING APERTURE	Ø11.00	Ø11.00		
BEVEL	PROTECTIVE AS NEEDED	PROTECTIVE AS NEEDED		

SPECIFICATIONS SUBJECT TO CHANGE WITHOUT NOTICE DIMENSIONS ARE FOR REFERENCE ONLY



THIRD ANGLE PROJECTION	ANGLE TITLE		Ø12.5mm, 1200nm DICHROIC LONGF FILTER	PASS
ALL DIMS IN	mm	DWG NO	87032	SHEET 1 OF 1

