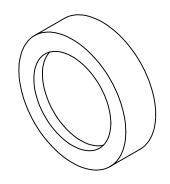
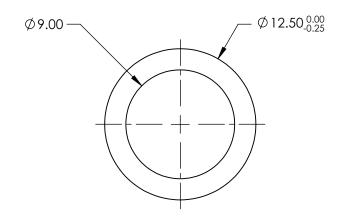
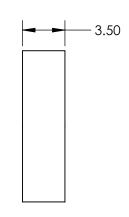

FOR INFORMATION ONLY: DO NOT MANUFACTURE PARTS TO THIS DRAWING









1 1	
	VALUE
OPTICAL DENSITY	≥4.0
CENTER WAVELENGTH (CWL)	300 +3.0/-0.0 nm
FULL WIDTH HALF MAX (FWHM)	10 ±2 nm
MINIMUM TRANSMISSION	>15 %
BLOCKING	200 - 10000nm
SURFACE QUALITY	80-50
CONSTRUCTION	MOUNTED IN BLACK ANODIZED RING
COATING TYPE	TRADITIONAL COATED

SPECIFICATIONS SUBJECT TO CHANGE WITHOUT NOTICE DIMENSIONS ARE FOR REFERENCE ONLY

Control Edmund Optics

THIRD ANGLE PROJECTION	ϕ	TITLE	Ø12.5mm, 300nm x 10nm, MOUNTE BANDPASS FILTER	D
ALL DIMS IN	mm	DWG NO	67749	SHEET 1 OF 1