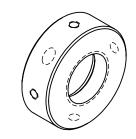
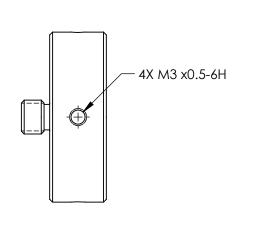
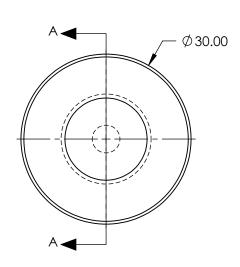
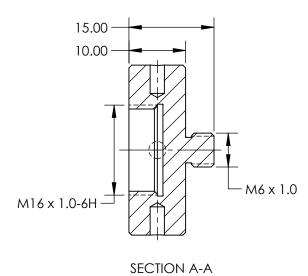
NOTES:
1. ROHS: COMPLIANT









SPECIFICATIONS SUBJECT TO CHANGE WITHOUT NOTICE DIMENSIONS ARE FOR REFERENCE ONLY

DO NOT MANUFACTURE PARTS TO THIS DRAWING

THIRD ANGLE PROJECTION		TITLE	M16 x 1.0 FEMALE TO M6 x 1.0 MAL	M16 x 1.0 FEMALE TO M6 x 1.0 MALE	
ALL DIMS IN	mm	DWG NO	55453	SHEET 1 OF 1	