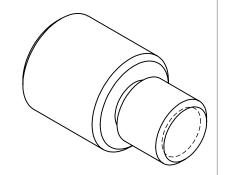
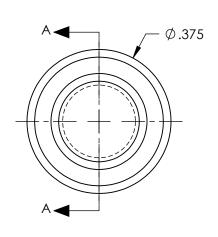
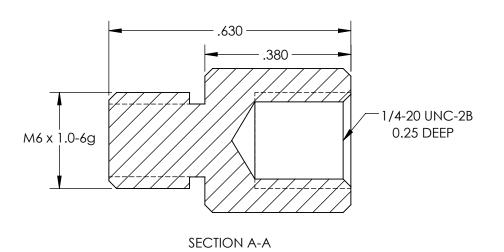
NOTES:
1. ROHS: COMPLIANT







SPECIFICATIONS SUBJECT TO CHANGE WITHOUT NOTICE DIMENSIONS ARE FOR REFERENCE ONLY

DO NOT MANUFACTURE PARTS TO THIS DRAWING

	Edmund	Optics®

THIRD ANGLE PROJECTION	$\phi \Leftrightarrow$	TITLE	1/4-20 FEMALE AND M6 x 1.0 MALE	1/4-20 FEMALE AND M6 x 1.0 MALE	
ALL DIMS IN	in	DWG NO	53927	SHEET 1 OF 1	