## TECHSPEC® HPi SERIES FIXED FOCAL LENGTH LENSES #33-815 • 16mm • f/2.8

Designed for instrumentation imaging applications, TECHSPEC® HPi Series Fixed Focal Length Lenses offer a variety of fixed aperture options and up to 9 MP resolution. The simplified mechanical components allow for a compact size and cost reduction, making them ideal for a variety of applications. An adjustable, lockable focus feature allows for setting and locking the best focus position for instrumentation integration.



Focal Length:	16mm			
Working Distance <sup>1</sup> :	100mm - ∞			
Max. Sensor Format:	1"			
Camera Mount:	C-Mount			
Aperture (f/#):	f/2.8			
Distortion %2:	<5.25%			
Object Space NA2:	0.022715			

Magnification Range:	0X - 0.131X			
Туре:	Fixed Focal Length Lens			
Length:	60.2mm			
Weight:	117g			
RoHS:	Compliant			
Number of Elements (Groups):	9 (7)			
AR Coating:	MgF <sub>2</sub> (400-700nm)			

<sup>1.</sup> From front housing 2. At Minimum W.D.

At Minimum W.D. (100mm)								
Sensor Size	1/4"	1/3"	1/2.5"	1/2"	1/1.8"	2/3"	1"	
Field Of View <sup>3</sup>	27.6mm - 12.5°	36.9mm - 16.6°	44.7mm - 20.0°	49.4mm - 22.1°	55.7mm - 24.8°	68.4mm - 30.1°	101.3mm - 43.2°	

<sup>3.</sup> Horizontal FOV on Standard (4:3) sensor format. Min W.D.

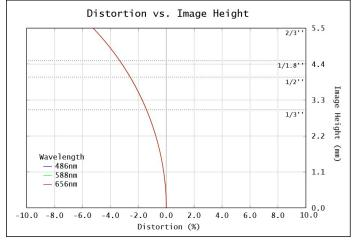


Figure 1: Distortion at the maximum sensor format. Positive values correspond to pincushion distortion, negative values correspond to barrel distortion.

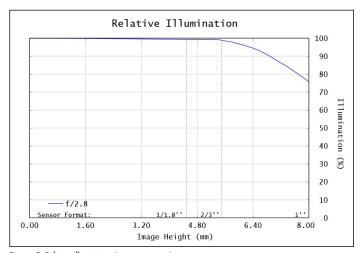


Figure 2: Relative illumination (center to corner)

In both plots, field points corresponding to the image circle of common sensor formats are included. Plots represent theoretical values from lens design software. Actual lens performance varies due to manufacturing tolerances.



**WD:** 476mm

**HORIZONTAL FOV: 200mm** 



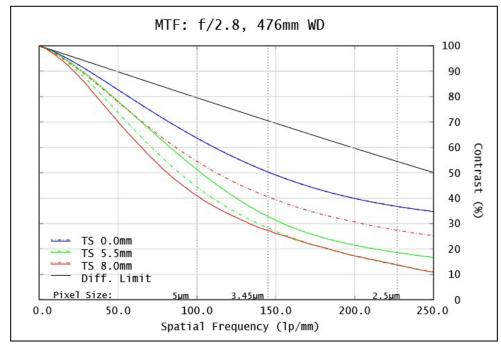


Figure 3: Image space polychromatic diffraction FFT Modulation Transfer Function (MTF) for λ = 486nm to 656nm. Included are the Tangential and Sagittal values for field points on center, at 70% of full field and the maximum sensor format. Solid black line indicates diffraction limit determined by f/#-defined aperture. Frequencies corresponding to the Nyquist resolution limit of pixel sizes are indicated.

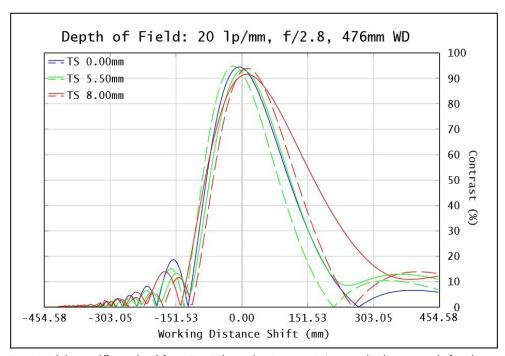


Figure 4: Polychromatic diffraction through-focus MTF at 20 linepairs/mm (image space). Contrast is plotted to two times the focus distance.

Note object spatial frequency changes with working distance.

Plots represent theoretical values from lens design software. Actual lens performance varies due to manufacturing tolerances.



**WD:** 982mm

**HORIZONTAL FOV: 800mm** 



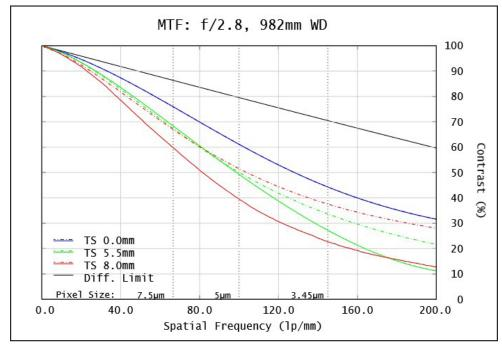


Figure 5: Image space polychromatic diffraction FFT Modulation Transfer Function (MTF) for λ = 486nm to 656nm. Included are the Tangential and Sagittal values for field points on center, at 70% of full field and the maximum sensor format. Solid black line indicates diffraction limit determined by f/#-defined aperture. Frequencies corresponding to the Nyquist resolution limit of pixel sizes are indicated.

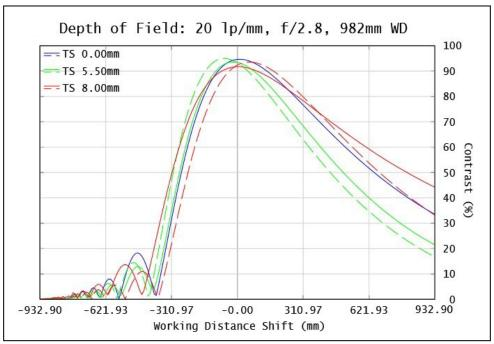


Figure 6: Polychromatic diffraction through-focus MTF at 20 linepairs/mm (image space). Contrast is plotted to two times the focus distance.

Note object spatial frequency changes with working distance.

Plots represent theoretical values from lens design software. Actual lens performance varies due to manufacturing tolerances.

