NOTES:

- SUBSTRATE
- 2. SURFACE S2 TO BE PARALLEL WITH SURFACE S1 TO WITHIN 5 arcsec
- COATING (APPLY ACROSS COATING APERTURE) PERFORMANCE SPECIFICATIONS:

T(avg): >85% FROM 325 - 430nm FOR RANDOM POLARIZATION @ 45° AOI T(abs): >80% FROM 325 - 430nm FOR ALL POLARIZATIONS @ 45° AOI R(avg): >97% FROM 470 - 545nm FOR RANDOM POLARIZATION @ 45° AOI R(abs): >95% FROM 470 - 545nm FOR ALL POLARIZATIONS @ 45° AOI

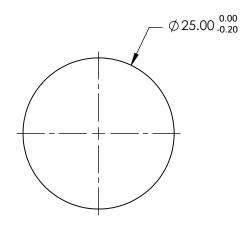
T(abs): = 50% 450nm @ 45° AOI

GDD: 80 ± 30fs² @ 360 - 425nm 120 ± 80fs² @ 325 - 480nm

\$1: HARD COATED \$2: SINGLE LAYER MgF2

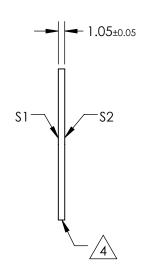
4. FINE GRIND SURFACE

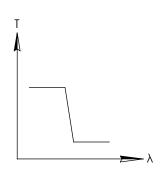
- POWER, IRREGULARITY, AND SURFACE QUALITY SPECIFICATIONS APPLY ACROSS CLEAR APERTURE
- 6. TRANSMITTED WAVEFRONT DISTORTION RMS@ 632.8nm ≤ ¼ λ
- 7. ROHS COMPLIANT



ALL DIMS IN

PARTS TO THIS DRAWING





SHORTPASS FILTER

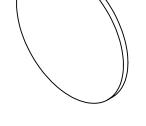
	\$1	\$2
SHAPE	PLANO	PLANO
SURFACE QUALITY	40-20	40-20
CLEAR APERTURE	Ø22.00	Ø22.00
COATING APERTURE	Ø24.00	Ø24.00
BEVEL	PROTECTIVE AS NEEDED	PROTECTIVE AS NEEDED

SPECIFICATIONS SUBJECT TO CHANGE WITHOUT NOTICE DIMENSIONS ARE FOR REFERENCE ONLY



13996

DWG NO



SHEET

1 OF 1