NOTES:

1. SUBSTRATE:

HOYA GLASS: ND-70

FOR INFORMATION ONLY:
DO NOT MANUFACTURE
PARTS TO THIS DRAWING

2. SURFACE S2 TO BE PARALLEL WITH SURFACE S1 TO WITHIN <0.02 mm

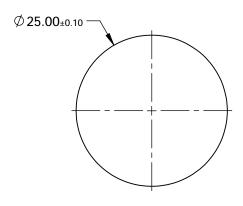


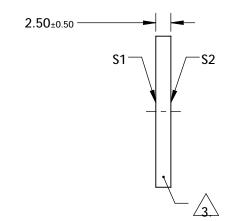
4. COATING SPECIFICATION:

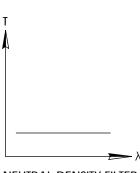
S1 & S2:R(ABS) ≤1.5% @ 750 - 800nm R(ABS) ≤1.0% @ 800 - 1550nm R(AVG) ≤0.7% @ 750 - 1550nm

- 5. OPTICAL DENSITY: 0.15 +/- 0.03 @400-700nm
- 6. TRANSMISSION (%): 70.0% AVERAGE FROM 400-700nm









NEUTRAL DENSITY FILTER

SPECIFICATIONS SUBJECT TO CHANGE WITHOUT NOTICE DIMENSIONS ARE FOR REFERENCE ONLY



	S1	S2	ı	TITLE	0.15 OD, 25mm DIA., NIR II COATED, ABSORPTIVE ND FILTER		
SHAPE	PLANO	PLANO	THIRD ANGLE PROJECTION				
SURFACE QUALITY	80-50	80-50		ı		7.1500111.1112.112.112.11	OUEET
BEVEL	PROTECTIVE AS NEEDED	PROTECTIVE AS NEEDED	ALL DIMS IN	mm	DWG NO	13236	SHEET 1 OF 1