NOTES:

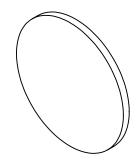
1. SUBSTRATE: BOROFLOAT®

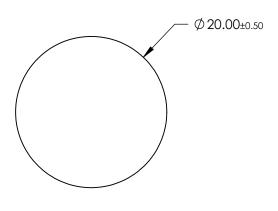
COATING (APPLY ACROSS CLEAR APERTURE):
 \$1 & \$2: R(ABS) ≤2.5% @ 550nm

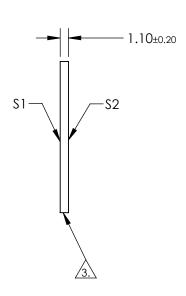


FINE GRIND SURFACE

4. ROHS COMPLIANT







FOR INFORMATION ONLY: DO NOT MANUFACTURE PARTS TO THIS DRAWING

SPECIFICATIONS SUBJECT TO CHANGE WITHOUT NOTICE DIMENSIONS ARE FOR REFERENCE ONLY

	\$1	\$2	
SHAPE	PLANO	PLANO	
SURFACE FLATNESS	4 - 6λ	4 - 6λ	
SURFACE QUALITY	80 - 50	80 - 50	
CLEAR APERTURE	Ø 18.00	Ø 18.00	
BEVEL	PROTECTIVE AS NEEDED	PROTECTIVE AS NEEDED	

				Edmund Ontic	CR		
			Edmund Optics®				
	LIHIKU ANGIE / A \ C TITIE		20mm Diameter x 1.1mm Thickness, <i>N</i> Coated, BOROFLOAT® Window	_			
D	ALL DIMS IN	mm	DWG NO	29401	SHEET 1 OF 1		